



Precise hexagonal forms and sloping edges dominate the luxurious, ergonomic cabin. Inside, you'll find a full-color Head-up Display, 10 1/4-inch touchscreen and BMW Gesture Control technology, complemented by distinctive contour lighting for a relaxing driving ambiance.

Not all features are available on all models. Get the latest information on standard and optional features, packages and technical specifications. Visit bmwusa.com and select the BMW model of your choice.



# RUBBER. MEET THE BACK ROAD.

With dynamic handling and near-perfect 50/50 weight distribution, you're in complete command when you go off the beaten path. The xDrive system is networked with the Dynamic Stability Control (DSC) so that the power to all four wheels can constantly adjust to road surfaces.

# BMW X3 30i EXTERIOR COLORS

### **NON METALLIC**





**668**Jet Black (NonMetallic)

### **METALLIC**



**416** Carbon Black Metallic



**475**Black Sapphire Metallic



**C07**Dark Olive Metallic



**C1M**Phytonic Blue Metallic



**A90**Dark Graphite Metallic



**A83** Glacier Silver Metallic



**A96**Mineral White Metallic



**C1L**Terra Brown Metallic

## BMWX330i UPHOLSTERY

### **SENSATEC**



**K8FY**Canberra Beige / Black SensaTec



**K8SW**Black SensaTec with Contrast Stitching

Leather: Leather on all seating surfaces; other components may be Leather or SensaTec.

### **VERNASCA LEATHER**



MAFO
Canberra Beige/Black Vernasca Leather
with contrast stitching & piping



MAH7
Black Vernasca Leather
with contrast stitching & piping



MAMU
Mocha Vernasca Leather
with contrast stitching & piping



MANL
Black Vernasca Leather
with Blue contrast stitching & piping




MAOQ
Oyster Vernasca Leather
with contrast stitching & piping



MAPQ
Cognac Vernasca Leather
with contrast stitching & piping

# BMWX330i INTERIOR TRIMS

### **INTERIOR TRIMS**



**4K1**Dark Oak Wood Trim



**4K7** Aluminum Rhombicle Interior Trim



**4K9** Aluminum Interior Trim



**4LH**Fineline Cove Matte Finish Wood Trim

**4LQ** Gray Poplar Wood Trim

### BMW X3 30i WHEELS / TIRES



**18" Y-spoke wheels, style 688**18 x 7.0 front and rear; and 225/60 run-flat<sup>1</sup> all-season tires<sup>2</sup>



**19" V-spoke wheels, style 692** 19 x 7.5 front and rear; and 245/50 run-flat<sup>1</sup> all-season tires<sup>2</sup>

19 x 7.5 front and rear; and 245/50 non-run-flat all-season tires<sup>2</sup>



19" M Double-spoke bi-color wheels, style 698M

19 x 7.5 front and rear; and 245/50 run-flat<sup>1</sup> performance tires<sup>2,3</sup>

19 x 7.5 front and rear; and 245/50 run-flat<sup>1</sup> all-season tires<sup>2</sup>



20" M Double-spoke bi-color wheels, style 699M

20 x 8.0 front, 20 x 9.5 rear; and 245/45 front and 275/40 rear run-flat<sup>1</sup> performance tires<sup>2,3</sup>

Wheels and tire specifications are subject to change. Get the latest information on standard and optional features, packages and technical specifications. Visit **bmwusa.com** and select the BMW model of your choice.

<sup>&</sup>lt;sup>1</sup> Run-flat tires do not come equipped with a spare wheel and tire; non-run-flat tires come equipped with a Mobility Kit.

<sup>&</sup>lt;sup>2</sup> Driving over rough or damaged road surfaces, as well as debris, curbs and other obstacles, can cause serious damage to wheels, tires and suspension parts. This is more likely to occur with low-profile tires, which provide less cushioning between the wheel and the road. Be careful to avoid road hazards and reduce your speed, especially if your vehicle is equipped with low-profile tires.

<sup>&</sup>lt;sup>3</sup> Performance tires are not recommended for driving in ice and snow conditions.

### BMW X3 30i PACKAGES

#### **CONVENIENCE PACKAGE**

Comfort Access keyless entry

Panoramic moonroof

Lumbar support

Adaptive LED Headlights with Cornering Lights

SiriusXM Satellite Radio with 1-year All Access Subscription

#### **DRIVING ASSISTANCE PACKAGE**

Active Driving Assistant<sup>1</sup>

**Active Blind Spot Detection** 

Lane Departure Warning<sup>2</sup>

### DYNAMIC HANDLING PACKAGE

Dynamic Damper Control

M Sport Brakes

Performance Control

Variable sport steering

#### PARKING ASSISTANCE PACKAGE

Parking Assistant Plus

Active Park Distance Control

Surround View w/ 3-D View

Rear view camera

#### M SPORT PACKAGE

Standard suspension (option available)

Dynamic Damper Control (optional)

Dynamic Handling Package (optional)

19" M Double-spoke bi-color wheels, style 698M (options available)

Comfort Access keyless entry

High-gloss roof rails (option available)

Lumbar support

SensaTec dashboard

Aluminum Rhombicle Interior trim (options available)

Adaptive Full LED Headlights

SiriusXM Satellite Radio with 1-year All Access Subscription

M steering wheel (xDrive)

Sport leather steering wheel (sDrive)

Aerodynamic kit

Shadowline exterior trim

Panaoramic moonroof (option available)

#### **LUXURY PACKAGE**

SensaTec Dashboard

**Extended Ambient Lighting** 

Vernasca Leather

Luxury Line design elements

#### DRIVING ASSISTANCE PLUS PACKAGE

ACC Stop & Go + Active Driving Assistant<sup>1</sup>

#### **EXECUTIVE PACKAGE**

Adaptive Full LED Headlights

Automatic High Beams

Parking Assistant Plus

Gesture Control

12.3" Dynamic Digital Instrument Cluster

Active Park Distance Control

Surround View w/ 3-D View

Vernasca Leather

### **PREMIUM PACKAGE**

Heated Steering Wheel

19-inch V Spoke Spoke wheels (Style 692)

Heated front seats

Heated rear seats

Navigation system

Head-up Display

Advanced Real-Time Traffic Information


Remote Services

Apple CarPlay Compatibility with 1 Year Trial

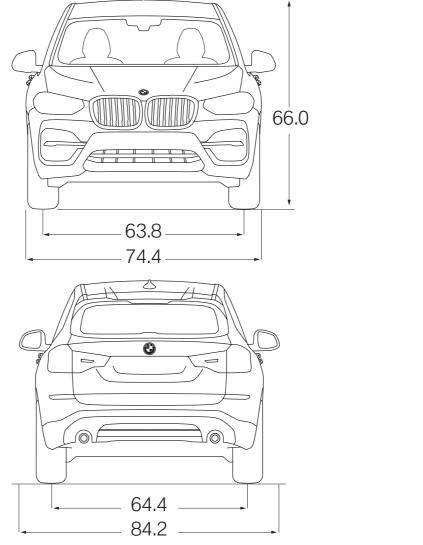
Active Driving Assistant is not a substitute for the driver's own responsibility in maintaining safe control of the vehicle. Part of Active Driving Assistant, Lane Departure Warning requires clearly definable lane markings that are not obscured by rain, snow, etc.

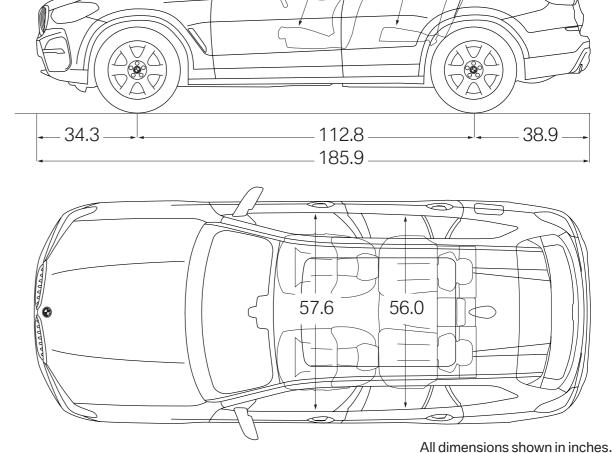
<sup>&</sup>lt;sup>2</sup> Requires clearly definable lane markings that are not obscured by rain, snow, etc. Lane Departure Warning feature is not a substitute for the driver's own responsibility in maintaining safe control of the vehicle. Get the latest information on standard and optional features, packages and technical specifications. Visit **bmwusa.com** and select the BMW model of your choice.

## **BMW X3 30i TECHNICAL DATA**



	X3 sDrive30i	X3 xDrive30i
ENGINE	2.0-liter TwinPower Turbo inline 4-cylinder	
OUTPUT @ RPM	248 hp @ 5200-6500 / 258 @ 1450-4800	
0-60 MPH (sec) <sup>1</sup>	6.0	
CITY / HIGHWAY / COMBINED MPG <sup>2</sup>	23 / 30 / 26	22 / 29 / 25





<sup>1</sup>BMW AG preliminary test results. Actual acceleration results may vary, depending on specification of vehicle; road and environmental conditions; testing procedures and driving style. These results should be used for comparison only and verification should not be attempted on public roads. BMW urges you to obey all posted speed laws and always wear safety belts. <sup>2</sup>EPA-estimated figures are for comparison purposes only. Please go to **bmwusa.com** for the most up-to-date fuel consumption information.

Your actual mileage will vary, depending on speed, driving habits, trip length and driving conditions; actual mileage may be lower.

Figures subject to change. Please visit your BMW Center for the most up-to-date information. Get the latest information on standard and optional features, packages and technical specifications. Visit bmwusa.com and select the BMW model of your choice.





## **INNER SANCTUM.**

Master any road condition in an ergonomically optimized cockpit that immerses you in rich materials and finishes. Standard sport seats, automatic 3-zone climate control with separate temperature and air-distribution functions and rear seatbacks with adjustable reclining set a standard of excellence for driving comfort and convenience.



# IGNITE YOUR SENSES.

Featuring a valve-controlled M Sport exhaust system, M Sport Brakes, M Sport suspension with M Performance-specific tuning and Variable sport steering, the BMW X3 M40i produces exceptional agility and traction, no matter where you roam.


# BMW X3 M40i EXTERIOR COLORS

### **NON METALLIC**

300

Alpine White (NonMetallic)

### **METALLIC**



**416**Carbon Black Metallic



**475**Black Sapphire Metallic



**C1M**Phytonic Blue Metallic



**A90**Dark Graphite Metallic



**A83** Glacier Silver Metallic

## **BMW X3 M40i UPHOLSTERY**

### **SENSATEC**



**K8FY**Canberra Beige / Black SensaTec



**K8SW**Black SensaTec with Contrast Stitching

Leather: Leather on all seating surfaces; other components may be Leather or SensaTec.

### **VERNASCA LEATHER**



MAFO
Canberra Beige/Black Vernasca Leather
with contrast stitching & piping



MAH7
Black Vernasca Leather
with contrast stitching & piping



MAMU
Mocha Vernasca Leather
with contrast stitching & piping



MANL
Black Vernasca Leather
with Blue contrast stitching & piping



MAOQ
Oyster Vernasca Leather
with contrast stitching & piping



MAPQ
Cognac Vernasca Leather
with contrast stitching & piping

# BMW X3 M40i INTERIOR TRIMS

### **INTERIOR TRIMS**



**4K1**Dark Oak Wood Trim



**4K7** Aluminum Rhombicle Interior Trim



**4K9** Aluminum Interior Trim



**4LH**Fineline Cove Matte Finish Wood Trim

**4LQ** Gray Poplar Wood Trim

## BMWX3 M40i WHEELS/TIRES



19" M Double-spoke bi-color wheels, style 698M

19 x 7.5 front and rear; and 245/50 front and rear run-flat performance tires<sup>2,3</sup>

19 x 7.5 front and rear; and 245/50 front and rear run-flat all-season tires<sup>2,3</sup>



20" M Double-spoke bi-color wheels, style 699M

20 x 8.0 front, 20 x 9.5 rear and; 245/45 front and 275/40 rear run-flat performance tires<sup>2,3</sup>



21" M Double-spoke Cerium Grey wheels, style 718M

21 x 8.5 front, 21 x 9.5 rear and; 245/40 front and 275/35 rear run-flat performance tires<sup>2,3</sup>

Wheels and tire specifications are subject to change. Get the latest information on standard and optional features, packages and technical specifications. Visit bmwusa.com and select the BMW model of your choice.

<sup>&</sup>lt;sup>1</sup>Run-flat tires do not come equipped with a spare wheel and tire; non-run-flat tires come equipped with a Mobility Kit.

<sup>&</sup>lt;sup>2</sup> Driving over rough or damaged road surfaces, as well as debris, curbs and other obstacles, can cause serious damage to wheels, tires and suspension parts. This is more likely to occur with low-profile tires, which provide less cushioning between the wheel and the road. Be careful to avoid road hazards and reduce your speed, especially if your vehicle is equipped with low-profile tires.

<sup>&</sup>lt;sup>3</sup> Performance tires are not recommended for driving in ice and snow conditions.

# **BMWX3 M40i PACKAGES**

#### **DRIVING ASSISTANCE PACKAGE**

Active Driving Assistant<sup>1</sup>
Active Blind Spot Detection
Lane Departure Warning

### PARKING ASSISTANCE PACKAGE

Parking Assistant Plus
Active Park Distance Control
Surround View w/ 3D View

### **PREMIUM PACKAGE**

Heated Steering Wheel

Heated front seats

Front And Rear Heated Seats

Navigation system

Head-up Display

Advanced Real-Time Traffic Information

Remote Services

Apple CarPlay Compatibility with 1 Year Trial

#### **EXECUTIVE PACKAGE**

Parking Assistant Plus

Gesture Control

Dynamic Digital Instrument Cluster

Active Park Distance Control

Surround View w/ 3D View

Vernasca Leather

### **DRIVING ASSISTANCE PLUS PACKAGE**

ACC Stop & Go + Active Driving Assistant<sup>1</sup>

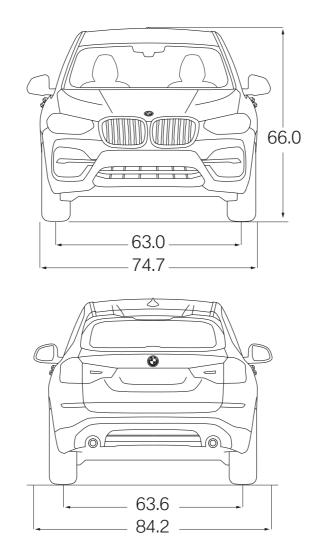
Get the latest information on standard and optional features, packages and technical specifications. Visit bmwusa.com and select the BMW model of your choice.

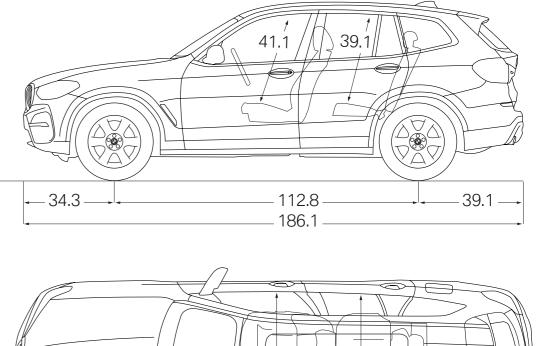
<sup>&</sup>lt;sup>1</sup> Active Driving Assistant is not a substitute for the driver's own responsibility in maintaining safe control of the vehicle. Part of Active Driving Assistant, Lane Departure Warning requires clearly definable lane markings that are not obscured by rain, snow, etc.

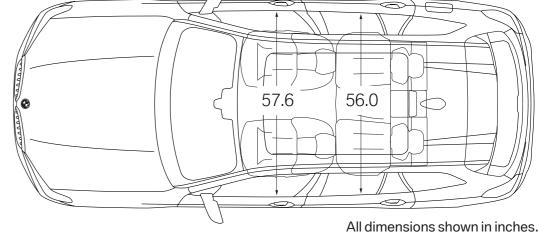
## **BMWX3 M40i TECHNICAL DATA**



	X3 M40i
ENGINE	3.0-liter M Performance TwinPower Turbo inline 6-cylinder
OUTPUT @ RPM	355 hp @ 5500-6500 / 365 lb-ft @ 1520-4800
0-60 MPH (sec) <sup>1</sup>	4.6
CITY / HIGHWAY / COMBINED MPG <sup>2</sup>	20 / 27 / 23







<sup>1</sup>BMW AG preliminary test results. Actual acceleration results may vary, depending on specification of vehicle; road and environmental conditions; testing procedures and driving style.

These results should be used for comparison only and verification should not be attempted on public roads. BMW urges you to obey all posted speed laws and always wear safety belts.

<sup>2</sup>EPA-estimated figures are for comparison purposes only. Please go to **bmwusa.com** for the most up-to-date fuel consumption information. Your actual mileage will vary, depending on speed, driving habits, trip length and driving conditions; actual mileage may be lower.

Figures subject to change. Please visit your BMW Center for the most up-to-date information. Get the latest information on standard and optional features, packages and technical specifications. Visit bmwusa.com and select the BMW model of your choice.